#### Technical leaflet QTL006(A)

**Date** 2021-03-11

# Nederman


# Auto M-Z - Bag dust collector



## Auto M-Z standard version



Auto M-Z ATEX version Product marking



II D Kst200 Basseefa03ATEX0225X Issue2

II 1(3)/- D Ex h IIIC T135°C Da(Dc)/-

The Auto M-Z series is a robust, free standing filter range with an automatic shaker cleaning system. It is the latest model based upon over thirty years of continuous production experience. It is designed for intermittent use, where the filter can stop occasionally for cleaning off line.

#### Advantages

- Access for maintenance from the front of the unit.
- Dust bin with quick release mechanism.
- ATEX certified for explosion dusts in categories St1, St2 and St3. Flameless explosion panel on request.
- Efficient, automatic, electric motor driven shaker mechanism. Compressed air not required.
- Neat appearance suitable for commercial and educational applications.
- Weather proof.

#### **Technical Parameters**

- Maximum working temperature 80°C (+60 for ATEX version).
- Maximum negative pressure 4000 Pa.
- Maximum positive pressure 1500 Pa.
- Filter area from 7.5 to  $90 \text{ m}^2$ .
- Wide range of filter materials.
- Integral, high efficiency fan range from 0.75 kW to 15 kW.
- Versatile inlet connections including QF-type ducting.
- All electrical connections pre-wired to terminal box on unit.

#### Options

- Bin balance kit available to enable plastic bin-liners
- to be used.
- Pre-separation section for bulky or fibrous dusts.
- Spark trap on inlet.
- Open base venting unit with or without fan assistance non ATEX version.
- Built in safety filters type H13 non ATEX version.
- Control cabinets with frequency converter.

#### Accessories

- Air silencers with top or side discharge.
- Weather cowl for silencer.
- Fan-shaker controllers.
- Explosion panel alarm switch.
- Differential pressure switch or indicator.

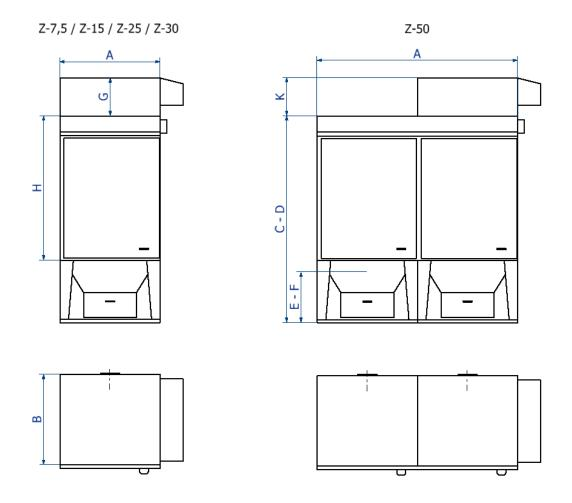
Technical parameters										
Туре	Filter area [m³]	Typical maximum airf ow volume [m³/h]	Max. Fan [kW]	Weight [kg]						
Z7.5	7,5	800	3	210						
Z15	15	1900	3	250						
Z25	25	3000	7,5 (small)	385						
Z30	30	3400	7,5 (small)	425						
Z50	50	6000	15	655						
Z60	60	6800	15	755						
Z75	75	9000	15	900						
Z90	90	10200	15	1035						

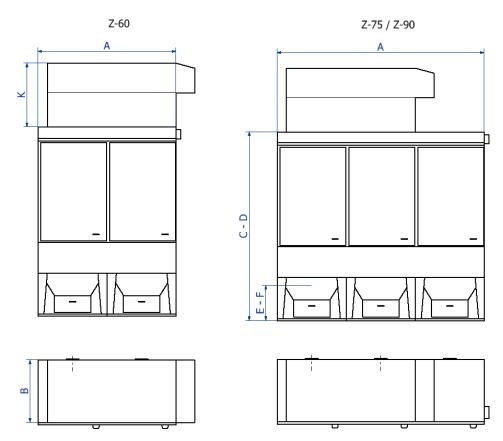
#### **Filtration material**

They are available with 1 seam or as standard with 3 seams.

- NF 101 Polyester heat set for dimensional stability, one side singed.
- NF 133 Polyester heat set for dimensional stability, one side calendered, oil and water repellent.
- NF 171 Polyester heat set for dimensional stability, one side singed, flame retardant fibers (Trevira-CS).
- NF 205 Polyester antistatic heat set for dimensional stability, one side singed.
- NF 207 Polyester antistatic heat set for dimensional stability, one side calendered, oil and water repellent.

#### Dimensions





Air outlet option

1 : On the top

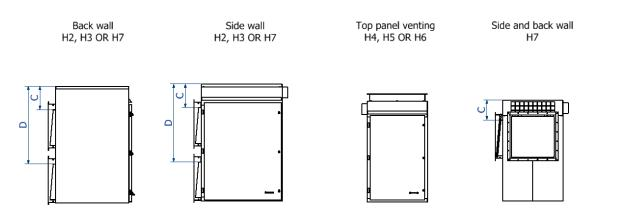
- 2 : On the side with wire mesh
- 3 : On the side with weather hood

			Lead	ing dimensi	ons in mm -	Standard A	uto M - Z ur	nits			Max. wei	ght [kg]
Туре	А	В	с	D	E	F	G	н	к	Inlet	Unit with	
	Width excluding terminal box	Depth	Filter he- ight with 75 litre bin	Filter he- ight with 150 litre bin	Height to c/l of inlet, 75 litre bin	Height to c/l of inlet, 150 litre bin	Height of max. size motor for unit	Vent f Iter with mounting f ange	Height of standard silencer	Dimen- sions	bin and largest single fan	Venting unit
Z7.5	830	750	1458	1753	485	783	245	911	425**	Ø 100, 125, 150 and 190	210	150
Z15	830	750	2008	2303	485	783	245	1461	425**	Ø 100, 125, 150 and 190	250	190
Z25	1120	1010	2313	2613	565	865	366	1680	425	450x200 (H)	385	270
Z30	1120	1010	2567	2867	565	865	366	1937	425	450x200 (H)	425	310
Z50	2240	1010	2313	2613	565	865	844*	1680	425	450x200 (H)	655	460
Z60	2240	1010	2567	2867	565	865	844*	1937	1100	450x200 (H)	755	560
Z75	3360	1010	2313	2613	565	865	844*	1680	1100	450x200 (H)	900	595
Z90	3360	1010	2567	2867	565	865	844*	1937	1100	450x200 (H)	1035	730

\*Shown for 11 kW and 15 kW fans which are externally mounted. Dimention for 7.5 kW motor is 366. \*\*Max. fan size for Z 7.5 and Z 15 is 3.0 kW.

### Nederman

#### **Explosion Relief Panels**



#### EXPLOSION RELIEF PANEL BACK POSITION

		ST1			ST2			ST3		
CONFIGURATION	SIZE	QTYxTYPE	С	D	QTYxTYPE	С	D	QTYxTYPE	С	D
UNIT WITH BIN	Z7.5	1-TYPE H7	275	-	1-TYPE H7	275	-	1-TYPE H7	-	-
AND HOPPER	Z15	1-TYPE H7	275	-	1-TYPE H7	275	-	2-TYPE H7	105	855
	Z25	1-TYPE H2	375	-	1-TYPE H3	375	-	-	-	-
	Z30	1-TYPE H2	375	-	1-TYPE H3	375	-	-	-	-
	Z50	2-TYPE H2	375	-	2-TYPE H3	375	-	2-TYPE H3	375	-
	Z60	2-TYPE H2	375	-	2-TYPE H3	375	-	2-TYPE H3	235	-
	Z75	3-TYPE H2	375	-	3-TYPE H3	375	-	6-TYPE H2	325	1075
	Z90	3-TYPE H2	375	-	3-TYPE H3	375	-	6-TYPE H2	375	1175
UNIT WITH BIN,	Z7.5	1-TYPE H7	275	-	-	-	-	-	-	-
HOPPER AND PRESEPARATION	Z15	1-TYPE H7	275	-	2-TYPE H7	105	855	-	-	-
SECTION	Z25	1-TYPE H2	375	-	1-TYPE H3	375	-	-	-	-
	Z30	1-TYPE H2	375	-	1-TYPE H3	375	-	-	-	-
	Z50	2-TYPE H2	375	-	2-TYPE H3	375	-	-	-	-
	Z60	2-TYPE H2	375	-	2-TYPE H3	375	-	4-TYPE H2	375	1175
	Z75	3-TYPE H2	375	-	3-TYPE H3	375	-	6-TYPE H2	325	1075
	Z90	3-TYPE H2	375	-	3-TYPE H3	375	-	6-TYPE H2	375	1175

#### EXPLOSION RELIEF PANEL SIDE POSITION

	ST1			ST2			ST3			
CONFIGURATION	SIZE	QTYxTYPE	С	D	QTYxTYPE	С	D	QTYxTYPE	С	D
UNIT WITH BIN	Z7.5	1-TYPE H7	275	-	1-TYPE H7	275	-	1-TYPE H7	275	-
AND HOPPER	Z15	1-TYPE H7	275	-	1-TYPE H7	275	-	-	-	-
	Z25	1-TYPE H2	375	-	1-TYPE H3	235	-	-	-	-
	Z30	1-TYPE H2	375	-	1-TYPE H3	375	-	-	-	-
	Z50	2-TYPE H2	375	1075	-	-	-	-	-	-
	Z60	2-TYPE H2	375	1175	-	-	-	-	-	-
UNIT WITH BIN,	Z7.5	1-TYPE H7	375	-	-	-	-	-	-	-
HOPPER AND PRESEPARATION	Z15	1-TYPE H7	375	-	2-TYPE H7	105	855	-	-	-
SECTION	Z25	1-TYPE H2	375	-	1-TYPE H3	375	-	-	-	-
	Z30	1-TYPE H2	375	-	1-TYPE H3	375	-	-	-	-
	Z50	2-TYPE H2	375	1075	-	-	-	-	-	-
	Z60	2-TYPE H2	375	1175	-	-	-	-	-	-

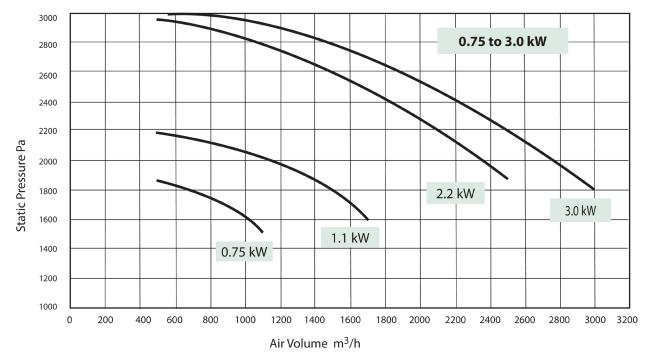
#### **EXPLOSION RELIEF PANEL BACK POSITION**

	ST1			ST2			ST3			
CONFIGURATION	SIZE	QTYxTYPE	С	D	QTYxTYPE	С	D	QTYxTYPE	С	D
UNIT WITH BIN	Z7.5	1-TYPE H7	275	-	1-TYPE H7	275	-	1-TYPE H7	-	-
AND HOPPER	Z15	1-TYPE H7	275	-	1-TYPE H7	275	-	2-TYPE H7	105	855
	Z25	1-TYPE H2	375	-	1-TYPE H3	375	-	-	-	-
	Z30	1-TYPE H2	375	-	1-TYPE H3	375	-	-	-	-
	Z50	2-TYPE H2	375	-	2-TYPE H3	375	-	2-TYPE H3	375	-
	Z60	2-TYPE H2	375	-	2-TYPE H3	375	-	2-TYPE H3	235	-
	Z75	3-TYPE H2	375	-	3-TYPE H3	375	-	6-TYPE H2	325	1075
	Z90	3-TYPE H2	375	-	3-TYPE H3	375	-	6-TYPE H2	375	1175

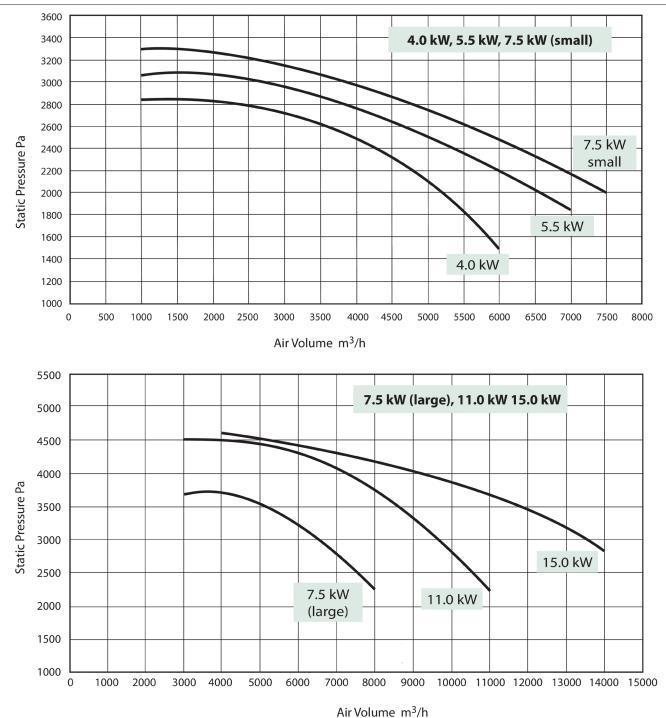
#### EXPLOSION RELIEF PANEL TOP POSITION

CONFIGURATION	SIZE	ST1	ST2	ST3
UNIT WITH BIN	Z7.5	1-TYPE H4	1-TYPE H4	-
AND HOPPER	Z15	1-TYPE H4	1-TYPE H4	-
	Z25	1-TYPE H5	1-TYPE H6	-
	Z30	1-TYPE H5	1-TYPE H6	-
	Z50	2-TYPE H5	2-TYPE H6	-
	Z60	2-TYPE H5	2-TYPE H6	-
	Z75	3-TYPE H5	3-TYPE H6	-
	Z90	3-TYPE H5	3-TYPE H6	-
UNIT WITH BIN,	Z7.5	1-TYPE H4	-	-
HOPPER AND PRESEPARATION	Z15	1-TYPE H4	-	-
SECTION	Z25	1-TYPE H5	1-TYPE H6	-
	Z30	1-TYPE H5	-	-
	Z50	2-TYPE H5	2-TYPE H6	-
	Z60	2-TYPE H5	2-TYPE H6	-
	Z75	3-TYPE H5	3-TYPE H6	-
	Z90	3-TYPE H5	3-TYPE H6	-

#### **Fan Performance**







#### **Option description**



#### **Bin-balance**

The bin-balance device balances the pressure between the bin and the hopper. It enables plastic bin liners to be used to aid the clean disposal of waste. The flexible connecting tube is long enough to enable complete withdrawal of the bin.



#### **Pre-separation section**

This section fits between the hopper and is delivered as an integral part of the hopper. The inlet may incorporate a spark trap if specified.

A pre-separation section is beneficial for lightweight dusts and higher dust loadings, as it provides a greater volume below the filter bag. The pre-separation section increases the total unit height by 500 mm for all units.



#### Venting unit

This unit has no hopper, but is mounted directly onto the vessel or silo to be ventilated. It is fitted with a mounting flange. It may be fan-assisted, or without fan. In this case the clean air outlet is at the back, with a weather cowl. The fan assisted version should be fitted with a standard silencer and weather cowl for outdoor location. The shaker motor is normally located inside the filter body.



#### Safety filter

The safety filter is designed as an absolute filter for indoor installations. The safety filter is equipped with H13 class filter cartridges according to EN 1822, which is mounted in the frame.

#### Control cabinet with frequency converter

The control cabinet carries out the operation of the fan by frequency converter and the operation of the shaker by direct start-up. By varying the fan speed, the frequency converter maintains a constant pressure at the filter inlet.

